$\text{AUTOMATE}_{\scriptscriptstyle{\mathsf{TM}}}$

5V Li-ion EQ 10.0

Rechargeable. Battery-powered. Efficient installation. This wire-free motor's built-in rechargeable lithium-ion battery is perfect for medium to large shade applications.



BI-DIRECTIONAL COMMUNICATION

Automate Radio Communication utilizes two-way communication to provide up-to-date feedback on battery levels and shade positioning via the Automate Pulse 2 app.



ADJUSTABLE SPEED CONTROL

Three shade speed settings to suit your needs – faster for larger shades, slower for smaller. Features quiet operation when set to the lowest speed setting.



SIMPLIFIED SETUP

Whether using a remote control or app for shade setup, Automate programming instructions are streamlined to have your shades moving as quickly as possible.



FAVORITE POSITIONING

Add a programmable shade position in addition to the upper and lower limits that can be defined as your "favorite".




PRECISE LIMIT ADJUSTMENT

Incremental steps during limit setting allows for precise positioning of the shade.



EXTRA QUIET

Variable speed and soft-stop function makes this the quietest Automate motor yet.



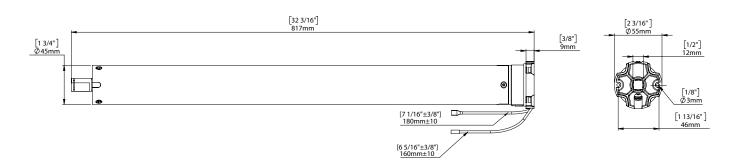


Product Specifications

Part #: MT01-1345-069002 5V LI-ION MOTOR [10N Ø45/5V/9rpm]

Voltage	5V-DC	Limit Switch Type	Electronic
Torque	10Nm	Current	2.2A
Max Run Time	12 Min	Battery Size/Type	4400mAH
Speed	9 RPM (Adjustable to 7 or 5)	Temp Working Range	32°F to 140°F (0°C to 60°C)
Radio Frequency	433.92 MHz	Insulation Class	III
RF Modulation	FSK	Sound Level	~42DB
IP Rating	IP44		

Dimensions



Compatible parts

Tubes





Crown & Drives

2.0"	MTCRDR-45-2SW	
2.5"	MTCRDR-45-2.5	
3.25"	MTCRDR-45-3.25	
S60 Tube	RB56-0336-050502	
S80 Tube	B56-0138-050508	

Adaptors




- MTDRA-LT50
- MTAD-45-SL

Compatible Systems

- Skyline Shades
- S60 Shades

COMPATIBLE PRODUCTS (refer to catalog for full item listings)



MT01-1345-069002_Li-ion Q10.0_v1.0 A Division of Rollease Acmeda